Discover the power of fibres





Looking for a Solution to prevent cracks?

Evidence shows that fracture of restorations is one of the main causes of restoration replacement. Modern composites offer perfect features for enamel replacement: high wear resistance and aesthetics. However, they are not able to equal dentine when it comes to resistance

to fracture. everX Posterior is a fibre-reinforced composite designed to replace dentine and to be used in conjunction with a conventional composite such as G-ænial Posterior as the enamel replacement layer.

Using the combination of both materials enables a

biomimetic restoration of teeth.*

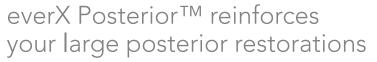
Conventional composite:

unfavourable fracture line. Crack propagation through the filling AND the tooth structure below the gingival line, making the repair almost impossible.



everX Posterior substructure:

favourable fracture line. Crack propagation is arrested and redirected by the everX Posterior substructure, allowing repair of the restoration.



The short fibres used in everX Posterior provide a **fracture toughness** equal to collagen-containing dentine and **almost double that of a conventional composite**. This makes everX Posterior the **strongest possible sub-structure** to reinforce any composite restoration in large preparations.*

The cross-linked fibres form a network inside the composite (same principle as with the iron rebar used in construction), to make the material stronger.







Fibres prevent

crack propagation

Cracks are a common issue, often starting as a result of thousands of repetitive bites, at the surface of the material and propagating through the filling and the teeth. The short **fibres prevent and**

arrest crack propagation, thereby avoiding catastrophic failures and allowing further repair of the restorations.



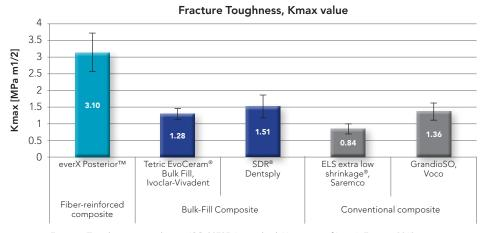
Conventional composite: crack propagation through the filling.



Crack propagation is

Fibres bring strength

Fracture toughness equivalent to dentine and almost double that of other composites shows that the cross-linked fibres bring unsurpassed strength to the restoration. This makes everX Posterior the ideal dentine replacement, especially in large preparations.



Fracture Toughness according to ISO 20795-1 standard. University of Lyon1, France, 2013. Data available upon request.

Tetric, SDR, ELS and GrandioSO are not trademarks of GC.

Fibres maximise bonding

Bonding different materials is a key factor in the layering technique. Since everX Posterior is used in the sandwich technique, the bonding between the 2 composites will be important to ensure the homogeneity of the whole restoration. On top of chemical adhesion, fibres will bring mechanical retention to ensure a perfect bond to any overlaying composite and to the tooth structure.



Presence of fibres in everX Posterior increase the adhesion by providing mechanical retention University of Turku, Finland, 2013 magnification x16

Benefit from


an easy 4 mm layer application

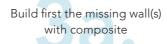
CLASS I CAVITIES























CLASS II AND LARGE CAVITIES













everX Posterior is based on years of research on the use of fibres in dentistry, conducted by Stick Tech LTD and the University of Turku, Finland and is already supported by numerous international publications.

- 1. Load bearing capacity of fibre-reinforced and particulate filler composite resin combination; Garoushi S. et al; J. of Dent (2006) 34, 179–184
- 2. Direct composite resin restoration of an anterior tooth: effect of fiber-reinforced composite substructure. Garoushi S. Et al; Eur J Prosthodont Restor Dent 2007; 15:61–66
- 3. Bond strength of fiber reinforced composite substructure to restorative composites. Tanner J. et al.; IADR 2011; Abstract 1993
- 4. Restoration of endodontically treated molars using fiber reinforced composite substructure. Lammi M. et al; IADR 2011; Abstract 2517
- 5. Polymerization efficiency and flexural strength of low-stress restorative composites. Goracci C. et al; Dent Mater. 2014 Jun; 30(6):688-94
- 6. In vitro fracture resistance of molar teeth restored with a short fiber-reinforced composite material. Fráter M. et al; J Dent. 2014 Sep; 42(9):1143-50

Increase

your restorative options

Thanks to its ability to form a strong and reinforcing sub-structure, everX Posterior opens up new possibilities, including restorations of cavities where inlays and onlays would usually be indicated:

• Extensive preparations involving 3 or more surfaces





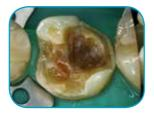




Dr. M. Diernae Denmark

• Extensive preparations with missing cusps









Dr. Y. Marinova Bulgaria

• Deep preparations (Class I, II and endodontically treated teeth)









Dr. R. Venelino Bulgaria

 Preparations for amalgam replacements (especially since amalgams can be associated with the initiation of cracks and cusp fracture)









Prot. IVI. Feumar Belgium

everX Posterior™ is the answer to the growing demand for an economic solution for large restorations.

Reinforce your restorations with the strength of fibres

- Short fibres prevent fracture propagation in fillings and tooth structure
- Fracture toughness equivalent to dentine and almost double that of any other composite will result in the restoration having unsurpassed strength
- 4 mm increments can be cured simultaneously, reducing procedure time
- Reliable bond to any overlaying composite as well as to the tooth substance

(Data available upon request)









005117 everX Posterior™, Unitip, 15 x 0.13 ml, Universal shade (transparent) 005273 everX Posterior™, Unitip, 50 x 0.13 ml, Universal shade (transparent)

Related products

GC G-ænial Bond



GC G-ænial Posterior



GC EUROPE N.V.

Head Office Researchpark Haasrode-Leuven 1240 Interleuvenlaan 33 B-3001 Leuven Tel. +32.16.74.10.00 Fax. +32.16.40.48.32 info@gceurope.com http://www.gceurope.com

GC UNITED KINGDOM Ltd.

12-15, Coopers Court Newport Pagnell UK-Bucks. MK16 8JS Tel. +44.1908.218.999 Fax. +44.1908.218.900 info@uk.gceurope.com http://uk.gceurope.com



